# **ABC Software Corp.**

## **Prevue Report**

Selection Personal Development Individual

- Succession Planning Working Characteristics

regarding the position of

## **Office Administrator**

Friday, November 23, 2007



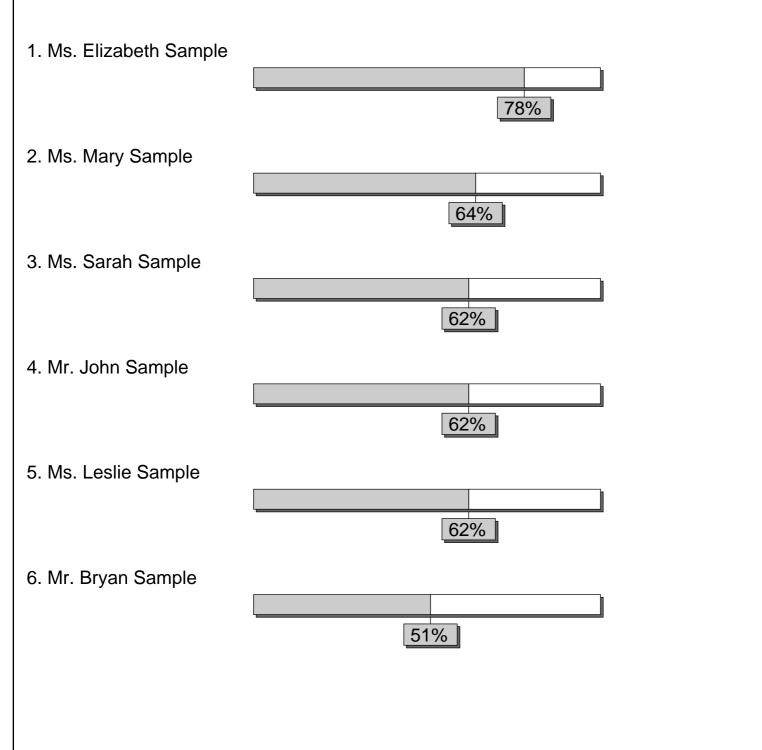
## **Prevue Succession Plan**

#### Office Administrator

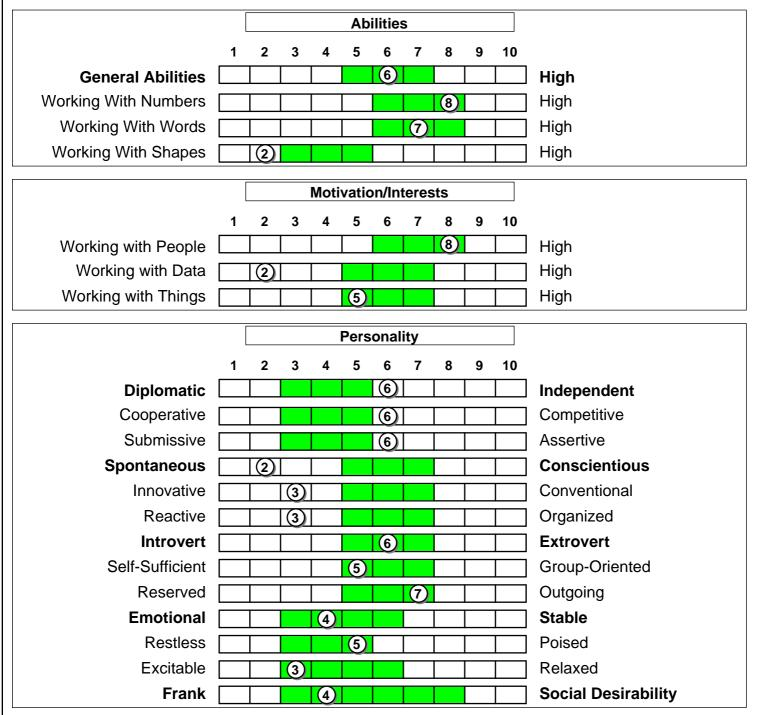
The following Prevue Succession Planning Report will enhance your internal resource management.

The Office Administrator benchmark has been compared to the candidates selected. You may repeat this process as often as required, and select as many candidates as you wish. Each Prevue candidate's suitability is calculated and listed in a descending order of percentage fit.

The following candidates were chosen for this Succession Planning report.



Elizabeth Sample Office Administrator



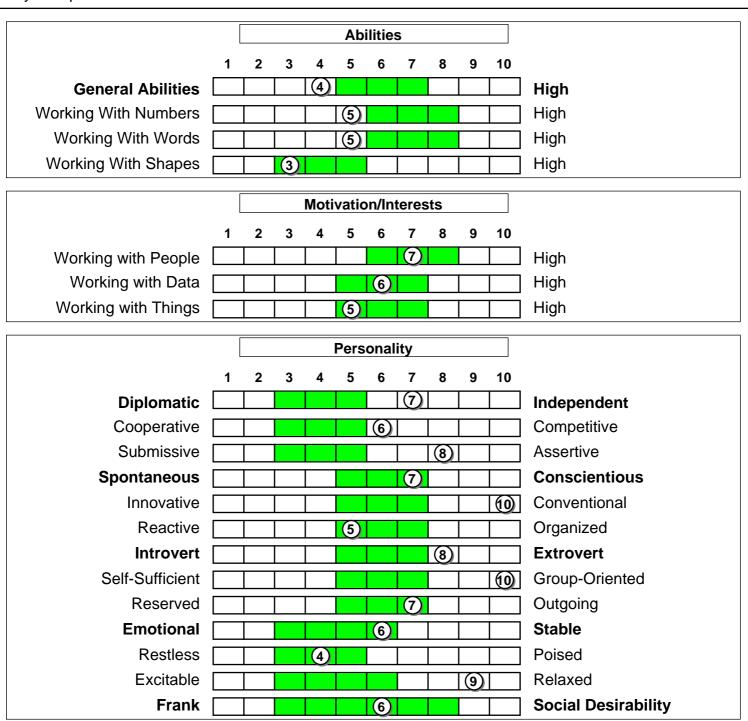
A Prevue benchmark illustrates the required characteristics for this job as decided by management. The shadowed areas above graphically represent the benchmark for this Office Administrator position. The number on each scale is Elizabeth Sample's actual score. The following percentage reflects the degree of suitability of his scores when compared to this benchmark.

#### **Prevue Job Suitability**

The Prevue benchmark suitability should comprise not more than one-third of the selection decision process. The other aspects of the selection decision process, including the job interview, candidate history and background check, should be furnished by management.

Benchmark Suitability

Mary Sample Office Administrator



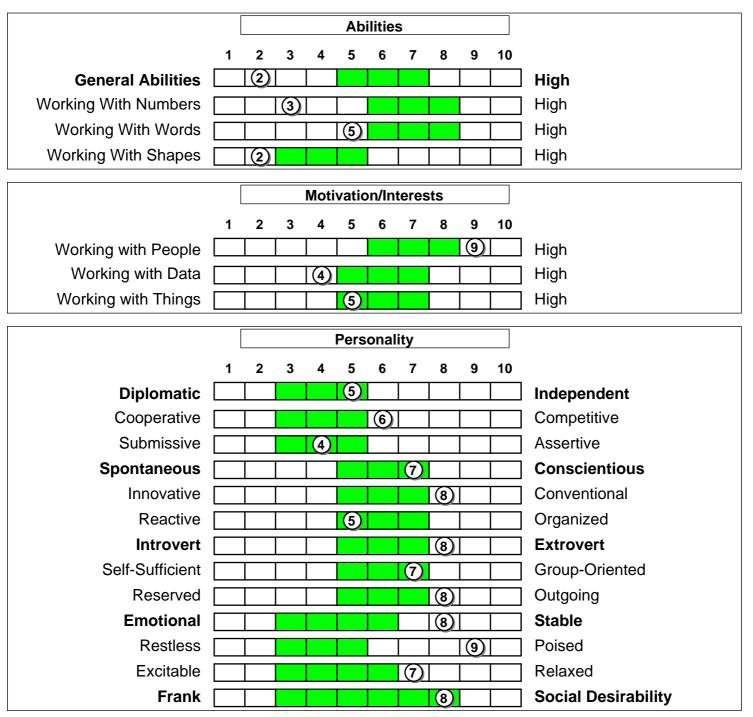
A Prevue benchmark illustrates the required characteristics for this job as decided by management. The shadowed areas above graphically represent the benchmark for this Office Administrator position. The number on each scale is Mary Sample's actual score. The following percentage reflects the degree of suitability of his scores when compared to this benchmark.

#### Prevue Job Suitability

The Prevue benchmark suitability should comprise not more than one-third of the selection decision process. The other aspects of the selection decision process, including the job interview, candidate history and background check, should be furnished by management.

Benchmark Suitability

Sarah Sample Office Administrator



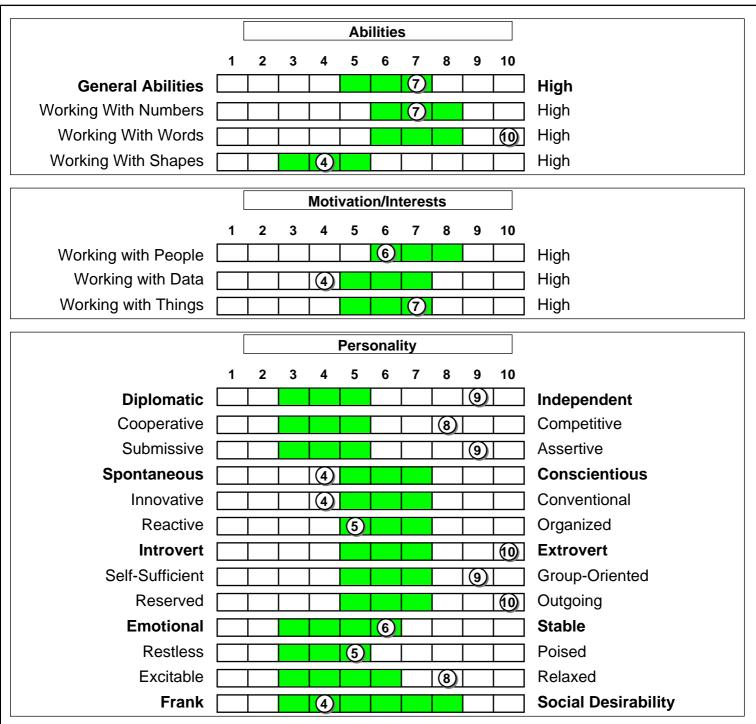
A Prevue benchmark illustrates the required characteristics for this job as decided by management. The shadowed areas above graphically represent the benchmark for this Office Administrator position. The number on each scale is Sarah Sample's actual score. The following percentage reflects the degree of suitability of his scores when compared to this benchmark.

#### Prevue Job Suitability

The Prevue benchmark suitability should comprise not more than one-third of the selection decision process. The other aspects of the selection decision process, including the job interview, candidate history and background check, should be furnished by management.

Benchmark Suitability

John Sample Office Administrator



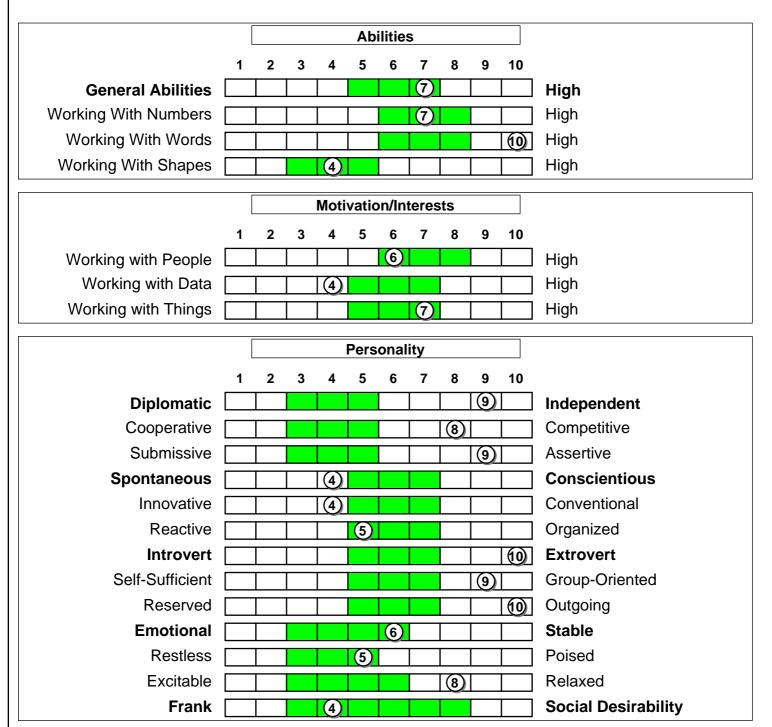
A Prevue benchmark illustrates the required characteristics for this job as decided by management. The shadowed areas above graphically represent the benchmark for this Office Administrator position. The number on each scale is John Sample's actual score. The following percentage reflects the degree of suitability of his scores when compared to this benchmark.

#### Prevue Job Suitability

The Prevue benchmark suitability should comprise not more than one-third of the selection decision process. The other aspects of the selection decision process, including the job interview, candidate history and background check, should be furnished by management.

Benchmark Suitability

Leslie Sample Office Administrator



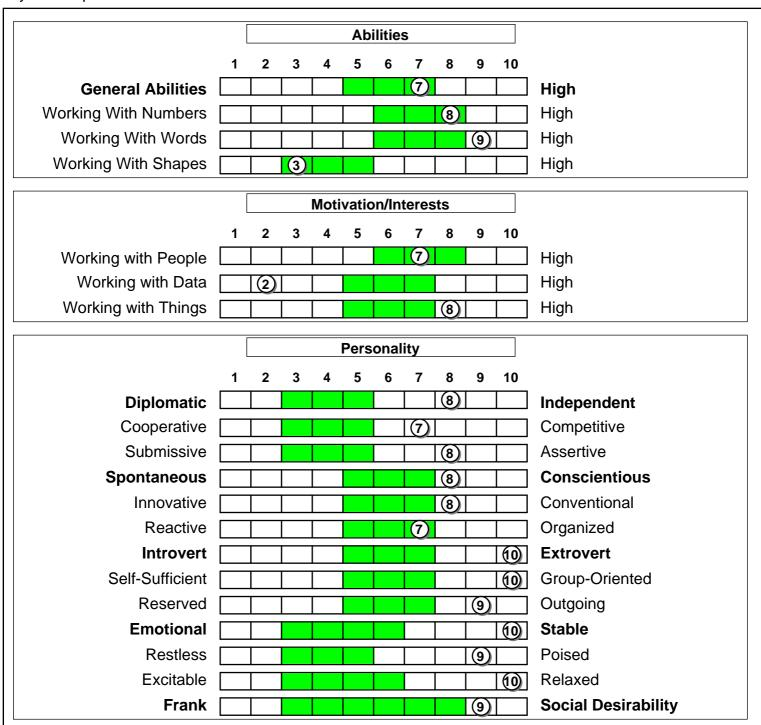
A Prevue benchmark illustrates the required characteristics for this job as decided by management. The shadowed areas above graphically represent the benchmark for this Office Administrator position. The number on each scale is Leslie Sample's actual score. The following percentage reflects the degree of suitability of his scores when compared to this benchmark.

#### Prevue Job Suitability

The Prevue benchmark suitability should comprise not more than one-third of the selection decision process. The other aspects of the selection decision process, including the job interview, candidate history and background check, should be furnished by management.

Benchmark Suitability

Bryan Sample Office Administrator



A Prevue benchmark illustrates the required characteristics for this job as decided by management. The shadowed areas above graphically represent the benchmark for this Office Administrator position. The number on each scale is Bryan Sample's actual score. The following percentage reflects the degree of suitability of his scores when compared to this benchmark.

#### Prevue Job Suitability

The Prevue benchmark suitability should comprise not more than one-third of the selection decision process. The other aspects of the selection decision process, including the job interview, candidate history and background check, should be furnished by management.

Benchmark Suitability